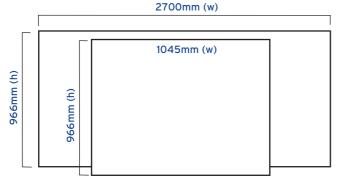


Stylish and practical, the Curved Workstation physique unit is an ideal workstation for all exhibitions and displays.


features & benefits

- Flat pack furniture constructed from composite materials and flexible MDF tambour
- Easy to transport and quick to assemble
- No tools required
- Internal storage area
- Load bearing up to 75kgs approx
- Choice of Luxury Foam Backed Loop Nylon fabric wrap colours
- Tops available in Birch, Black, Silver or White thermoformed finishes.



full wrap dimensions approx.

hardware specifications	wrap specifications
Hardware Dimensions (mm): 1000 (h) x 985 (w) x 585 (d) approx Fabric Panel Dimensions (mm): 966 (h) x 750 (w) approx Optional Rear Panel Dimensions (mm): 966 (h) x 635 (w) approx	Full Wrap Dimensions (mm): 966 (h) x 2700 (wand 966 (h) x 1045 (w) mm approx Column Wrap Dimensions (mm): 966 (h) x 1115 (w) and
Weight: 17kg approx	If applying a graphic to the wrap, an allowance should be made to its size to accommodate material type, thickness etc.



Kit includes: Outer wrap (A), inner wrap (B), top (C) and base (D)




Ensure that the fit is secure against the hook fastener strip. Leave the front open to add the top.



Once the 'C' shape on the underside of the top is wedged securely between the two wraps, carry on wrapping around the base.



Place the base (D) on the floor with the raised shape face up, and wrap the inner wrap (B) on the inside of the shape.



Slot the top in between the two wraps.





Take the outer wrap (A) and begin to wrap around the remaining section of the raised shape



You may need to loosen the wraps from the base to fit onto the top and then secure on to base again.